
Transform your space into a chromatic masterpiece. Mix and match according to your inspiration, creating a unique composition that resonates with style

Made in Spain



Colore Fennel

Di Covenzo
TILE MERCHANTS


Colore is a slightly smaller and delicate ceramic subway tile, available in a melody of colours. The variation between each piece is subtle, yet noticeable, as are the fine details which makes this tile look not so perfect.



Colore Rosemist


Dilorenso TILE MERCHANTS






Colore Indigo & Oat

Di Coverso TILE MERCHANTS



Colore Oat, Agata, Indigo & Rosemist

Di-Coverso TILE MERCHANTS



Colore Azur



Colore Kiwi





Colore Oat







Colore Oat, Kiwi, Rosemist & Fennel

Di-Coverso TILE MERCHANTS

### AVAILABLE COLOURS



Agata



Fennel



Indigo



Kiwi



Oat



Rosemist



Viola



Azur

Di Covenzo
TILE MERCHANTS

### TECHNICAL FEATURES

			8,5 mm
95			0.33 in
40 mm	1.6 in		
		124 mm	
		4.88 in	

	FEATURES / CARACTERÍSTICAS	SPECIFICATION / ESPECIFICACIÓN
	Dimensional Features	CN 40 mm +/- 0,75 mm x 124 mm +/- 0,75 mm CN Bars 124 mm +/- 0,75 mm x 249 mm +/- 1,25 mm
<b>♦</b> •••	Water absorption	E <sub>b</sub> >10%
$\boxed{\frac{1}{\uparrow}}$	Modulus of rupture	≥ 12 N/mm <sup>2</sup> ≥ 600 N
- <b>√</b>	Crazing resistance	Pass
	Household products resistance	GA
	Chemical resistance	GHA
	Stain resistance	5
	Tone variation	V3
W	White body ceramic	

Di Corenzo
TILE MERCHANTS

### RECOMMENDATIONS

#### BEFORE INSTALLING THE PRODUCT

The surface where the product is being installed must be clean and level. It is recommended that the layout of the product is prepared before final installation.

#### TO ENHANCE THE PRODUCT

We recommend mixing tiles from several boxes when laying the product in order to ensure adequate blending. In order to get the best results, use 1.5mm spacers between the tiles to maintain an even installation over the whole surface. The colour of the grout should be as close as possible to the colour of the product. Once the area has been grouted, and before the grout dries, remove any excess material with a damp sponge.

#### **MAINTENANCE**

The Colore range is maintenance free and easy and practical to care for due to the high standard of technical characteristics in this ceramic product. Avoid abrasive or acidic cleaning products. It is recommended to clean with water only.



